



A private lodge for hire in the Heart of the Cotswolds

An intimate Grade II Listed country home revitalized for the 21st century,

The Lodge at Winchcombe is a new type of stay where everything revolves around you, served up with heartfelt personal service.

Take it from us, you'll love it.

THELODGEATWINCHCOMBE.COM



The Lodge is situated on the outskirts of the historic village of Winchcombe, seven miles north of Cheltenham in the heart of the Cotswolds.

STAY

With eleven bedrooms, The Lodge is a boutique-style hotel, without being a hotel – *which is exclusively yours for the whole of your stay* – whether it be for a shooting party; a trip to Cheltenham races; a short holiday or maybe to host a special occasion.













The Lodge has four individual reception rooms to make your stay a pleasant and relaxing experience.

RELAX

Unwind, relax or celebrate... The Lodge has the space to adapt to your occasion.

On the first floor, the African room opens out onto a patio overlooking the surrounding Cotswold countryside... stunning on a summer's day.





There are eleven individually designed suites with seven super king and four king sized bespoke beds, with sumptuous linens and modern bathrooms.


SLEEP

With all the usual bedroom luxuries of a boutique-style hotel, The Lodge spoils you with remote-controlled head-to-foot beds for the perfect night's sleep.

Take a look at our website for a 360° tour of all the suites... you won't be disappointed.

















The opportunity to enjoy delicious food of the highest quality prepared by our experienced chef in the comfort of your private dining room.

DINE

Whether it be for a breakfast, dinner, business meeting or special occasion The Lodge will cater for all your culinary needs. We also offer an extensive list of exquisite wines.





With its own secluded private gardens surrounding an enclosed courtyard with barbecue and outdoor dining... the perfect retreat.

SPACE

For those keen to explore, there are many country walks and a nearby private woodland as well as the historic Sudeley Castle and village of Winchcombe is on your doorstep.



























Sat Nav 51.9488220, -1.9752775

Langley Rd

WINCHCOMBE

To Broadway (approx 8 miles)

WINCHCOMI

BackLar

Gloucester St

RA632 Vineyard St

Castle Street

THE LODGE at Winchcombe

Sudeley Castle

To Cheltenham (approx 7 miles)

Cotswold Way

Corndean Ln



CHELTENHAM ROAD, WINCHCOMBE, CHELTENHAM
GLOUCESTERSHIRE GL54 5NQ
TEL 01242 603035
INFO@THELODGEATWINCHCOMBE.COM

THELODGEATWINCHCOMBE.COM